Wheat Facts

PRESENTED BY THE WASHINGTON GRAIN COMMISSION



WHEAT IS THE WORLD'S NUMBER ONE CROP

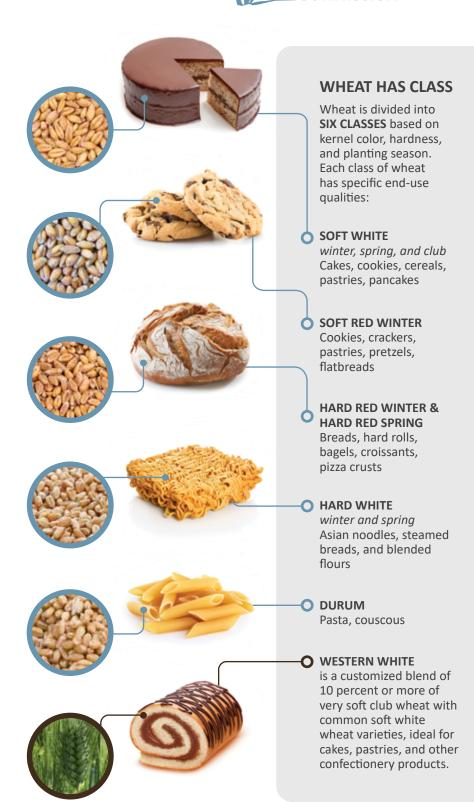
- More land is planted to wheat in the world than any other crop.
- Wheat is a staple food for more than **35 percent** of the human population.
- Wheat provides 20 percent of the world's nutritional needs.
- In 2023, the U.S. exported 655 million bushels of wheat to nearly 50 countries.
- Washington, Oregon and Idaho together are called the Pacific Northwest (PNW).
- The PNW produces enough wheat each year to fill the Seahawks' Stadium!



WHEAT GROWS JOBS

- Washington wheat farmers support
 15,348 jobs in the state, including their
- From that employment, the state benefits from 7,063 jobs supported by Washington grain farm business transactions.
- And 4,613 jobs are supported from personal purchases of both farmers and their employees.
- Every \$1 generated by wheat farmers makes \$0.84 in additional spending by businesses that support farmers.
- Washington's wheat farmers and their employees contribute to the state's economy by spending \$0.67 of every \$1 earned from wheat exports for off-farm purchases.
- This results in a total of \$2.51 in economic activity, for every dollar of sales from wheat.

Source: WSU IMPACT Center, 2022





WASHINGTON'S 2023 TOP SIX FARM PRODUCTS

1	Apples	\$1.991 billion
2	Cattle	\$1.332 billion
3	Milk	\$1.331 billion
4	Potatoes	\$1.160 billion
5	Hay	\$861.7 million
6	Wheat	\$672.2 million

Source: WSDA

2024 TOP TEN WHEAT PRODUCING STATES		Production (million bushels)	Avg Yield/Acre (bushels)
1	North Dakota	367.7	56.9
2	Kansas	307.5	43
3	Montana	172.1	34.2
4	Washington	143.6	64.1
5	Oklahoma	108.3	38
6	Idaho	101	89
7	Minnesota	80.8	68.5
8	Texas	80.6	31
9	South Dakota	79	56.6
10	Colorado	64.4	35

Source: USDA, National Agricultural Statistics Service, Small Grains 2023 Summary

2023 PNW ALL WHEAT PRODUCTION

Washington	143.6 million bushels	
Idaho	101 million bushels	
Oregon	50.8 million bushels	
Total	295.3 million bushels	

Source: USDA, National Agricultural Statistics Service, Small Grains 2023 Summary Most Washington wheat is grown in the eastern part of the state.

- Most wheat classes love Washington's cool nights and warm days, diverse geographic climates, and varied precipitation—from 8 inches to 25 inches annually.
- Most wheat farms in Washington are dryland farms, which depend entirely on precipitation and often utilize summer fallow, where fields are left unplanted to gather moisture and nutrients.
- Lodging occurs when heavy wheat crops fall over from too much rain, wind, or root disease.
- Eastern Washington's highly fertile soils are ideal for growing wheat but can erode easily. To prevent soil erosion, farmers use best management practices such as no-till or direct seeding, field stripcropping, and terrace farming.

Gluten is a protein in wheat that gives dough elasticity. Gluten strength, protein content, and falling numbers are important industry measures of U.S. wheat quality. Flour with low protein, low ash, and weak gluten makes good quality cakes, cookies, and pastries.





- Washington State University has a Variety Testing Program, and the United States Department of Agriculture (USDA) has its Western Wheat Quality Lab to help wheat breeders meet market challenges.
- The Agricultural Research Service (ARS) is the USDA's research division.

It can take more than **ten years** for a wheat variety to go from breeding to production, to prove its performance and quality for U.S. and world markets.





2024-25 TOP TEN WHEAT PRODUCING COUNTRIES*

1	China	140 mmt
2	European Union	122.6 mmt
3	India	113.3 mmt
4	Russia	81.5 mmt
5	U.S.	53.7 mmt
6	Canada	35 mmt
7	Australia	32 mmt
8	Pakistan	31.4 mmt
9	Ukraine	22.9 mmt
10	Turkey	18.75 mmt

*Projected

mmt = million metric tons

Source: USDA, World Agricultural Supply and Demand Estimates 11/08/2024

ONE WHEAT BUSHEL







Makes 53 boxes

of cereal

Bakes into 200 sponge cakes



Earned U.S. farmers an average price of \$5.60 in 2024



Rolls into 420 three-ounce cinnamon buns



Presses into 72 pounds of flour tortillas



Yields around 60 pounds of whole wheat flour



Yields around 42 pounds of white flour



WASHINGTON WHEAT FARMERS GROW KNOWLEDGE

- The Washington Grain Commission (WGC) represents farmers who promote research, market development and education in Washington state, the nation and throughout the world.
- The WGC was formed in 1958 by farmers who voted to tax themselves on each bushel of grain sold.
- The WGC budget for 2024-25 is \$7.3 million.
- In the past five years, the WGC has spent over \$20 million on wheat research, marketing, and education.
- Wheat research is a top priority. See www.wagrains.org for more information.
- The WGC is proud to sponsor Wheat Week—a fun, hands-on program conducted through the Franklin Conservation District that teaches Washington's 4th- and 5th-graders all about wheat.



WHEAT HAS **HISTORY**


The oldest direct evidence of bread found to date was flatbread baked by hunter-gatherers more than 14,000 years ago.

- Wheat is a type of grass.
- Einkorn and Emmer are the earliest cultivated forms of wheat.
- Einkorn has 14 chromosomes, and Emmer has 28 chromosomes.

Agricultural scientist and humanitarian **Norman Borlaug won** the 1970 Nobel Peace **Prize** for his contributions to the **Green Revolution.** His work helped foster world peace by increasing the food supply and prevented billions of human deaths from starvation.



CROSSWORD PUZZLE



ACROSS

- 4 Earliest known wheat (14 chromosomes).
- **6** When wheat plants fall down before harvest, it is called
- 8 This U.S. state ranks sixth in wheat production.
- 11 Second-largest market for U.S. white wheat.
- 12 Top WGC priority.
- 14 Super soft wheat variety.
- 15 Wheat class used in bread.
- train loading facilities process 110 cars at
- 19 Part of a wheat kernel used in refined flour.
- 21 A wheat plant wears a just above its roots.
- 22 Number of pounds in an average bushel of wheat.

- Prize.
- 2 Can transport 2.4 million bushels of wheat.
- 3 Summer is when fields are left unplanted to gather moisture and nutrients.
- **7** Five days of wheat fun for fourth and fifth graders!
- **9** USDA's agricultural research division. (abbr.)
- 10 Comes in at No. 3 on Washington's list of top farm products.
- 13 Wheat protein that helps dough hold together and rise.
- shippers are farmers who have only one transportation alternative.
- 17 The process from breeding to commercial production of a wheat variety takes about __ years.
- 18 Father of the Green Revolution.
- 20 Wheat class used in cookies and cakes.
- 22 Number of wheat classes.



The Columbia/Snake River system running through Washington, Idaho and Oregon is the cleanest and most efficient way to transport wheat to the world.

Wheat from 11 states export through our rivers, which adds up to over 60 percent of all U.S. wheat exports shipping through the Columbia/Snake River system.

The Port of Lewiston, Idaho, is 465 miles upriver from the Pacific Ocean, which makes it the most inland port on the west coast.

Tidewater and Shaver are the primary barging companies serving the Columbia/Snake River system. Together they float an average of 60 percent of Washington's wheat to port elevator locations.



Cargo ships called **bulk freighters**, and container ships transport wheat to hungry customers in Asia, Latin America, and the Middle East.

Washington has five grain shuttle train loading facilities. Shuttle train facilities load 110 grain cars in 15 hours or less—some can load an entire shuttle train in as fast as 8 hours. That's about four minutes per car! BNSF and Union Pacific are Class I railroads that serve Washington's shuttle train loading complexes. Captive shippers are wheat farmers in areas of the country where there is only one transportation alternative.

2023-24 US WHITE WHEAT TOP MARKETS

1	Philippines	1,183 tmt
2	Japan	605 tmt
3	S. Korea	571 tmt
4	Indonesia	384 tmt
5	China	323 tmt
6	Yemen	159 tmt
7	Thailand	154 tmt
8	Taiwan	147 tmt
9	Chile	127 tmt
10	Vietnam	95 tmt

tmt = thousand metric tons Source: U.S. Wheat Associates (Commercial Sales Report Dec. 2, 2024)

TRANSPORTATION MODES:

How the wheat grown in Washington gets to market.

60%

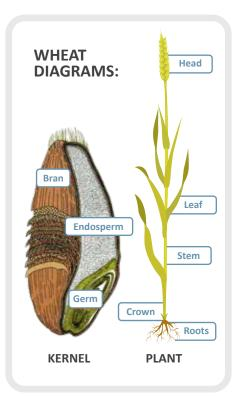
Grain trailer > River barge > Four-barge tow

37%

Grain trailer > Rail hopper > 100-car train



Grain trailer > Container





Container 750 bushel capacity



Grain Trailer

910 bushel capacity 155 mpg per ton*



Rail Hopper Car

3,500 bushel capacity
413 mpg per ton*



River Barge

122,500 bushel capacity 576 mpg per ton*



100-Car Train 350,000 bushel capacity



Four-Barge Tow 490,000 bushel capacity



Bulk Freighter 2,400,000 bushel capacity

*Amounts are miles per gallon carrying one ton of cargo. Source: Texas Transportation Institute, Texas A&M University, for the U.S. Maritime Administration

CROSSWORD ANSWERS Across: 4 Einkorn, 6 Lodging, 8 Washington, 11 Japan, 12 Research, 14 Club, 15 Hard, 16 Shuttle, 19 Endosperm, 21 Crown, 22 Sixty. Down: 1 Peace, 2 Freighter, 3 Fallow, 7 Wheat Week, 9 ARS, 10 Wheat, 13 Gluten, 14 Captive, 17 Ten, 18 Borlaug, 20 Soft, 22 Six.